

**Annual: 2021 Volume 15, No. 13** 

North Dakota
State Climate
Office: Your
Resource for
Climate
Information

# North Dakota State University College of Agriculture, Food Systems, and Natural Resources 304 Morrill Hall Fargo, ND 58108-6050 www.ndsu.edu/ndsco Adnan.Akyuz@ndsu.edu 701-231-6577 This publication can be made available in alternative formats upon request.

### **Precipitation**

Based on the National Centers for Environmental Information (NCEI), the statewide average annual precipitation accumulation for 2021 was 15.63 inches, which was 2.71 inches more than in 2020. It was; however, 3.22 inches less than the 1981-2010 average, making it the 33rd driest January through December period in the 127-year period of record (Table 1).

The counties shaded in brown in Figure 1 indicate drier-than-average conditions. A white shading indicates near-average conditions. The numbers inside the counties are the precipitation rankings, with 1 being the lowest ranking (driest) and 127 being the highest ranking (the wettest).

The greatest annual precipitation accumulation in 2021 was 26.23 inches, recorded in Litchville, Barnes County. The greatest annual snowfall accumulation in 2021 was 62.2 inches, recorded in Larimore, Grand Forks County. Based on historical records, statewide annual precipitation showed a positive long-term trend of 1.17 inches during the last century. The lowest and highest annual precipitation for the state during this period ranged from 8.81 inches in 1936 to 24.41 inches in 2019 (Figure 2).



Figure 1. County precipitation ranking map for 2021. (National Centers for Environmental Information, NOAA)



Annual: 2021 Volume 15, No. 13

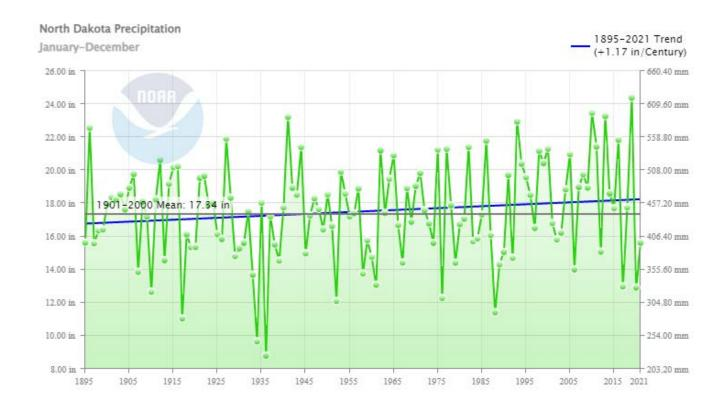


Figure 2. Historical annual precipitation time series for North Dakota. (NCEI, NOAA)

Table 1. North Dakota 2021 Annual Precipitation Ranking Table.

| Period | Value  | Normal | Anomaly | Rank                        | Wettest/Driest<br>Since                 | Record<br>Year                |
|--------|--------|--------|---------|-----------------------------|---|-------------------------------|
| 2021   | 15.63" | 18.85" | -3.22"  | 33rd driest<br>95th wettest | Driest since 2020<br>Wettest since 2019 | 8.81" (1936)<br>24.41" (2019) |



**Annual: 2021** Volume 15, No. 13

### **Temperature**

The official state annual average temperature of 2021 was 43.8 F, which is 1.5 degrees warmer than in 2020. The average January through December temperature for the state was 2.8 degrees warmer than the 1981-2010 average, making it the fifth warmest year in the 127 years of record (Table 2).

The counties shaded in peach in Figure 3 indicate warmer-than-

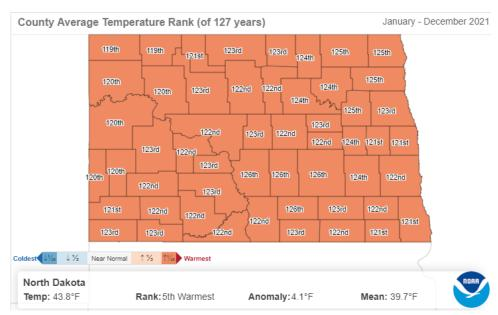


Figure 3. County average temperature ranking map for 2021. (National Centers for Environmental Information, NOAA)

average conditions. The numbers inside the counties are the temperature rankings, with 1 being the lowest ranking (coldest) and 127 being the highest ranking (the warmest).

The state's lowest and highest daily temperatures ranged from minus 51 F on Feb. 13 in Bottineau, Bottineau County, to 108 F on July 27 in Hettinger, Adams County in 2021. Based on the historical records, the state average annual temperatures showed a positive long-term trend of 2.5 degrees during the last century (the eighth steepest trend in the U.S.).

The lowest and highest monthly state annual average temperatures during this period ranged from 34.9 F in 1950 to 45 F in 1987 (Figure 4).



**Annual: 2021** Volume 15, No. 13

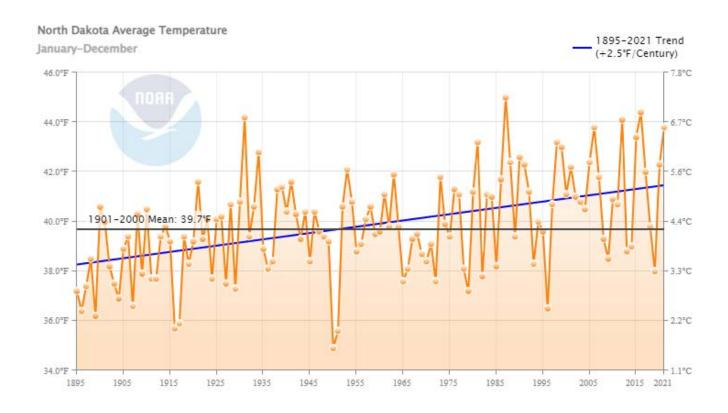


Figure 4. Historical annual temperature time series for North Dakota. (NCEI, NOAA)

Table 2. North Dakota Annual Temperature Ranking Table.

| Period | Value | Normal | Anomaly | Rank                      | Warmest/Coolest<br>Since                 | Record<br>Year               |
|--------|-------|--------|---------|---------------------------|--|------------------------------|
| 2021   | 43.8° | 41°    | 2.8°    | 123rd coolest 5th warmest | Coolest since 2020<br>Warmest since 2016 | 34.9 F (1950)<br>45 F (1987) |

Feel free to use and share this content, but please do so under the conditions of our Creative Commons license and our Rules for Use.

NDSU does not discriminate in its programs and activities on the basis of age, color, gender expression/identity, genetic information, marital status, national origin, participation in lawful off-campus activity, physical or mental disability, pregnancy, public assistance status, race, religion, sex, sexual orientation, spousal relationship to current employee, or veteran status, as applicable. Direct inquiries to Vice Provost, Title IX/ADA Coordinator, Old Main 201, 701-231-7708, ndsu.eoaa@ndsu.edu.